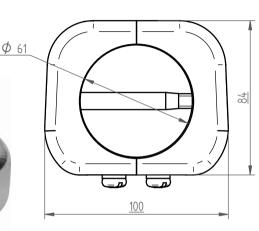
v.0209 OR1BX

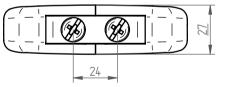


BT7260

This pack contains: 1 collar with covers

60MM ACCESSORY COLLAR WITH COVERS





- Heavy duty accessory collar for use with 60mm poles •
- Provides attachment for B-Tech modulus system mounts •
- Aesthetic cover pates included to hide fasteners

Important Safety Instructions.

Read first

Do not attempt to install this product until all instructions and warnings have been read and properly understood. Please keep these instructions for future reference. B-Tech International Limited, its distributors and dealers are not liable or responsible for damage or injury caused by improper installation, improper use or failure to observe these safety instructions. In such cases, all guarantees will expire.

Caution: This collar is intended for use only with the maximum weights indicated. Use with heavier than the maximum

indicated may result in instability causing possible injury.

General

B-Tech International Ltd recommends that a professional AV installer or other suitably qualified person install this product. Great care must always be taken during installation as most AV equipment is of a fragile nature, possibly heavy and easily damaged if dropped. If you do not fully understand the instructions or are not sure how to install this product safely, then please consult a professional for advice and/or to install this product for you. Failure to mount this product correctly may cause serious injury or death both during installation and at any time thereafter.

Do not mount any AV equipment that exceeds the specific weight limit of the product you are installing. This weight limit will be clearly stated on each product and its packaging and will vary from product to product.

Product location

Please pay careful attention to where this product is located.

If located in a public or frequently populated area ensure that the product is out of the immediate reach of people. If any AV equipment is to be suspended over the likely path or location of people then great care should be taken to secure all parts of the installation from falling.

Fixing hardware

It is highly recommended that all fixing screws be used where supplied and that the purpose of all other fixing hardware is fully understood.

The installer must be satisfied that any supplied fixing hardware is suitable for each specific installation. If any fixing screws or included hardware are deemed not sufficient for a safe installation then please consult a professional or your local hardware store.

Hazard limitation

Some products have moving parts and the potential to cause injury through the crushing or trapping of fingers or other body parts.

Particular attention to the nature of moving parts is required especially when assembling installing and adjusting during set up.

Immediately after installations double-check that the work done is safe and secure. Doublecheck all necessary fixings are present and are of ample tightness.

It is recommended that periodic inspections of the product and its fixing points are made as frequently as possible to ensure that safety is maintained. If in doubt consult a professional AV installer or other suitably qualified person.

Head Office B-Tech International Ltd. Bennett House, Long March, Daventry, Northants NN11 4NR, UK Tel: +44 (0)1327 300 787 Fax: +44 (0)1327 706 562 Email: info@btechavmounts.co.uk

Europe B-Tech PRO-AV byba Brixtonlaan 32. Zaventem 1930.Brussels. Belgium Tel: +32 (0)2 720 92 71 Fax: +32 (0)2 725 42 15 Email: info@btechproav.com

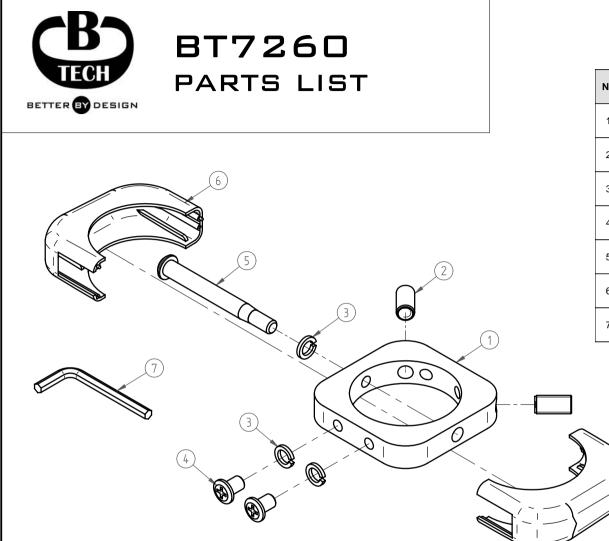
North America B-Tech Audio Video Mounts. 10 Greg Street, #108, Sparks, NV 89431, USA Tel: (1)800 975 5812 Fax: (1)800 592 2876 Email: info@btechavmounts.com

Asia Pacific B-Tech International (Hong Kong) Ltd. 23rd Floor, Manulife Tower, North Point, HK Tel: (+852) 2556 7337 Fax: (+852) 2556 7321 Email: info@btechavmounts.com.hk

www.btechavmounts.com

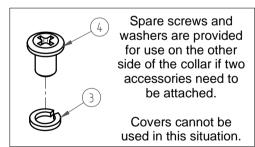
Made in China

©COPYRIGHT 2009.



PARTS LIST

No	PART NAME	DESCRIPTION	QTY
1	BT7060 COLLAR	TO FIT 60MM POLES	1
2	M10 X 20mm GRUB SCREWS	TO CLAMP COLLAR TO POLE	2
3	M8 SPRING WASHER	SITS UNDER SCREW HEADS	5
4	M8 X 12mm FLAT HEAD CROSS SCREW	TO ATTACH ACCESSORIES	4
5	M8 X 80mm SAFETY BOLT	PASSES THROUGH POLE	1
6	BT7060 COLLAR COVERS HALF	PUSH FIT AROUND COLLAR	2
7	5mm ALLEN KEY	TO TIGHTEN (PARTS 2 & 5)	1



Attention!

For additional security and/or safety, an optional through bolt is provided (**Part 5**). The pole may be drilled through to accomodate this bolt at the installers discretion. The absence of this bolt does not effect the load bearing capacity or stability of the collar, provided that the two grub screws (**Part 2**) are sufficiently tightend.

PLEASE KEEP THIS PARTS LIST FOR FUTURE REFERENCE



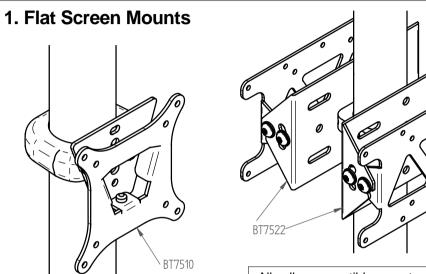
BT7260 TYPICAL INSTALLATIONS

The BT7260 collar is designed to fit onto 60mm poles.

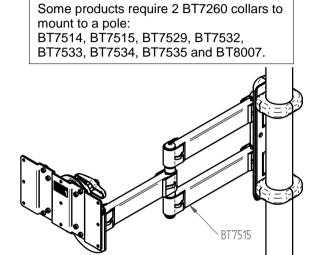
This collar provides attachment for B-Tech flat screen mounts, speaker mounts, shelves etc.

This page shows only some examples of the products that can be mounted on the BT7260 collar/s.

Any B-Tech product which shows the collar icon is compatible with B-Tech accessory collars.



All collar compatible mounts can be mounted back to back. Collar covers cannot be used in this situation.



Articulating mounts with the collar icon can be attached to 2 BT7260 collars.

